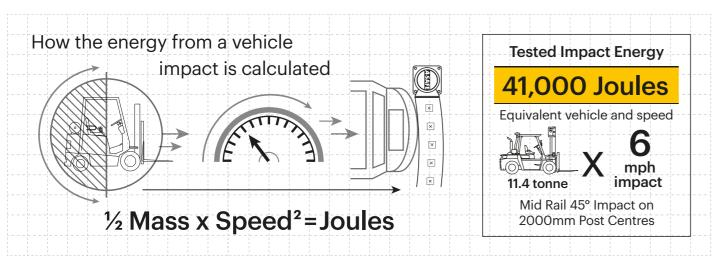
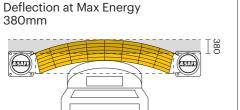
Technical Information

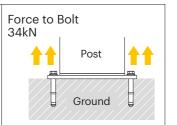


Impact Test	Impact Angle on 2000mm Post Centres			
	90°	67.5°	45°	22.5°
Mid Rail Max Energy (Joules)	20,500	24,017	41,000	139,983

End Post Max Energy (Joules) - 90° 6,900

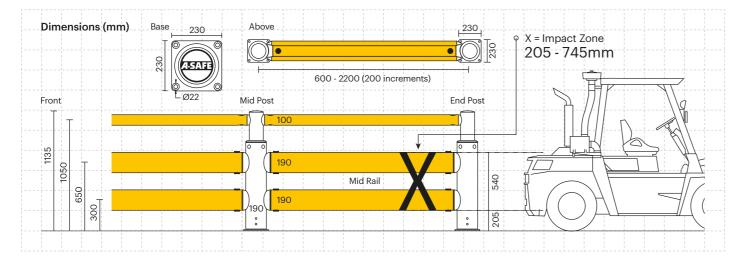
Mid Post Max Energy (Joules) - 90° 6,900





Material Properties	MEMAPLEX"
Temperature Range	-10°C to 50°C
Ignition Temperature	370°C to 390°C
Flash Point	350°C to 370°C
Toxicity	Not Hazardous
Chemical Resistance	Excellent - ISO/TR 10358
Weathering Stability (Grey Scale)	5/5*
Light Stability (Blue Wool Scale)	7/8**
Static Rating (Surface Resistivity)	1015 - 1016 Ω
Hygiene Seals	Yes

- * Weathering scale 1 is very poor and 5 is excellent
- ** Light stability scale 1 is very poor and 8 is excellent



Post Options



Rail Options

Standard Yellow RAL 1007* PANTONE 7548*	Standard Black RAL 9005* PANTONE Black	Standard Grey RAL 9007* PANTONE Cool Grey 5*

Colour Combinations

*Please note that the RAL and PANTONE colours listed are the closest match to standard A-SAFE colours, but may not be exact matches of the actual product colour and should be used for guidance only.



iFlex

Double Traffic Barrier+





Designed to protect people from injury, and safeguard buildings and equipment from damage both inside and out.

The Double Rail provides maximum resistance and protection from straying vehicles in high-impact areas. This heavy duty, dual-function barrier separates and guides pedestrians and drivers, whilst also physically defending against heavyweight forces, preventing incidents and accidents.

Ideal for high traffic environments where people and larger mass vehicles intermix.

Tested to the global benchmark in barrier safety

bsi. PAS 13
Code of Practice for Workplace Safety





Engineered for performance MEMAPLEX Whether in the resilience, flexibility and in-built memory of our exclusive Memaplex™ material or the unrivalled energy absorption of our unique Advanced Engineering O-3-phase coupling system, a wealth of technical ingenuity goes into every A-SAFE product to ensure that it performs perfectly every time you need Molecular reorientation it to. We are continuously innovating to solve the greatest workplace safety challenges on behalf of our customers and our numerous patents during manufacturing creates a unique built-in attest to our industry-leading commitment to research and development. memory that enables the Unrivalled recovery O Huge return on investment O Ultimate strength polymer barrier to fully recover through a unique built-in created from an exclusive from incident prevention following impacts. memory that allows the composition of the most and downtime avoidance barrier to flex, cushion and sophisticated polyolefins and rubber as barriers, vehicles, floors reform repeatedly upon additives, expertly blended for and equipment do not need impact, saving vast amounts unequalled strength and flexibility. replacing or repair. in barrier and vehicle repairs. Revolutionary 3-Layered Material O Inner strengthening core Central impact absorption zone Outer UV stabilised colour layer Hygiene seals remove ingress points. Food safe, wipe-clean, water resistant surface. Ergonomic **Energy Absorption System** Multi-directional Ultra-low maintenance **Exclusive modularity** design with no system ensures a material is chemical allows rails and posts to sharp edges. streamlined fit into and water resistant, be replaced in-situ Patented system without removing any facility and the non-corrosive, dissipates impact forces removal of hard non-scratch and self adjacent barrier through the barrier and coloured so no away from floors and angles. repainting, rusting, fixings, preventing costly flaking or corrosion. No floor damage **Environmentally friendly** Self coloured and 80% of impact and 100% recyclable. UV stabilised force is absorbed, for continued Zinc nickel, electrophoretic transferring just visibility and long coating on base plates as 20% to the floor. lasting aesthetics standard, provides advanced with no repainting. protection against corrosion ADDITIONAL BASE OPTIONS Countersunk Bolts **Galvanised Steel** Stainless Steel 316 Stainless Steel 316 Standard Countersunk Creates a flat surface, Increased weather Ultimate performance option, no

preventing tyre damage

where vehicles are in

close proximity.

resistance for outdoor

use and harsh climate

environments.

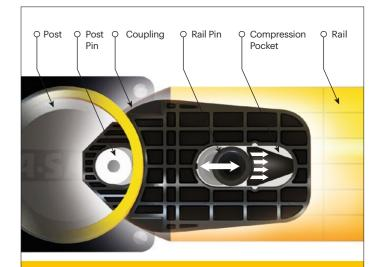
corrosion or rusting and resistant to

powerful cleaning agents. Ideal for


hygiene environments.

Energy Absorption System

A patented 3-phase system that activates sequentially for unparalleled energy absorption



PHASE 1: Memaplex™ rail flexes to absorb impact, initiating the rail pin to slide forward and transfer load energy to the compression pocket.



PHASE 2: Compression of the pocket continues to disperse energy as the coupling rotates around the post pin to activate further absorption.



PHASE 3: At peak energy, the coupling twists further, engaging the post pin and instigating torsion of the post to dispel remaining forces.

